



LICENSE CLEARANCE TOOL (LCT)

An easy and automatic approach in license clearance




Panagiota Koltsida (ATHENA RC)

About LCT




- LCT is an assessment tool that facilitates and automates the license clearance of derivative works
- Facilitates FAIRness and the condition of **Reusability**.
- Mitigates legal uncertainty and diminishes costs in the clearance of licensing issues.
 - Does not require a legal background



LCT Functionality



- License clearance wizard form to guide you through the required fields
- Two distinct workflows for derivative works
 - Resource driven or License driven
- License suggestion based on a set of license elements grouped into 3 main categories: Permissions, Prohibitions and Obligations



LCT Functionality



- Available for registered and guest users
- Custom pdf report generation with all clearance information
 - Personal & Ethics Information included if available
- Clearance history for registered users
- License information page for a set of 73 open-source licenses

Target Users




- Legal Knowledge is not required for exploiting LCT
- Target Users:
 - Librarians
 - Researchers
 - Research Organisations

Demo



https://lct.ni4os.eu



Hands—on Session



Scenario

Assume that you are a designer, and you are requested to create the logo of a company to be used in their website and social media.

Hands—on Session



Requirement

The logo should contain both a descriptive image and some text. Before providing the company with the new logo you need to follow some steps to appropriately license the new logo.





How should you proceed with this?

Visit https://lct.ni4os.eu







Is the new logo a derivative work?

Yes! Because you used an existing open-source icon and an existing font for the text.







How can you clear the license of your work?

Use the "Resource Driven" workflow of LCT







How should you proceed?

- 1. Provide the General Information about the logo
- 2. Add the required information for the used **icon** in the "Licensing In" section including its **license**!
- 3. Add the required information for the used **font** by adding an additional resource to the "Licensing In" section. Do not forget its **license**!
- 4. Go to the "Licensing Out" section and select one of the **compatible licenses**!





Don't know which compatible license to select?


- 1. Click on: "Need help choosing a license?"
- 2. Select the license elements you are interested in for each category
- 3. You can click on the (i) icon for further explanation
- 4. Click on the "FILTER" button to view the suggested compatible licenses
- 5. Select one of the recommended licenses





What is next?

Add any information concerning the IPR and the Personal data of your new logo



Hands—on Session



The Final Step

Click on the "Submit" button and download your clearance report.

Accompany your logo with this report.

Resource-driven Clearance Report

	Resource Information
am interested in:	Software
ame	LCT App
escription	An application for clearing resources licenses
RL	https://ict.ni4os.eu
01	
lanager's Full Name	Panagiota Koltsida
lanager's Email	gkoltsida@gmail.com
	Licensing In
	Resource 1
esource Name	Bootstrap Library
esource Description	Cookie Consent
RL	
01	
wner's fullname	+
wner's email	
уре	Software
xisting License	Apache License
	Resource 2
esource Name	Bootstrap
esource Description	Cookie consent library for angular





URL: https://lct.ni4os.eu

Documentation:

<u>https://wiki.ni4os.eu/index.php/License_Clearance_Tool_</u> <u>Description_and_Documentation</u>

Training Material:

https://training.ni4os.eu/mod/scorm/view.php?id=1126

Questions?



Thank You on behalf of the ATHENA team

Panagiota Koltsida, Marianna Katrakazi, Thodoris Stefou, Panoraia Spiliopoulou, Eleni Toli

Join NI4OS-Europe Community: https://ni4os.eu/contact-us







@NI4OS

@NI4OS_eu